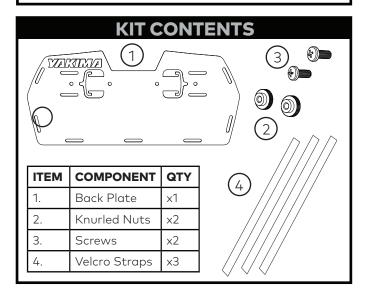
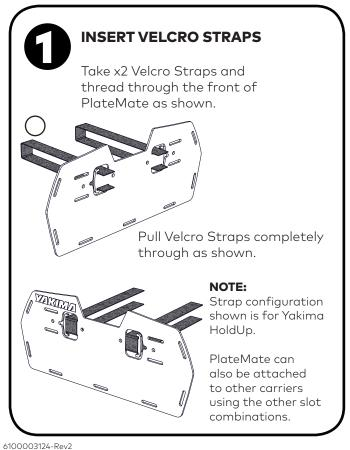


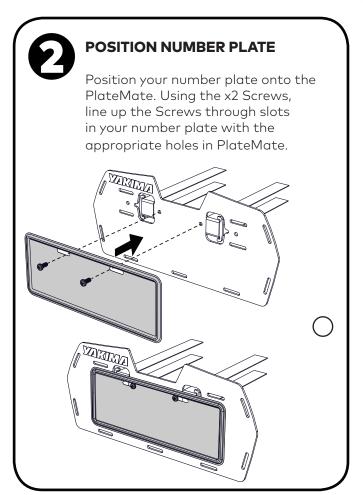
## **PlateMate Installation**

## FIRST TIME INSTALLATION

- · Please read instructions carefully before installation.
- Check the contents of kit. Contact your YAKIMA dealer if any parts appear missing or damaged.
- Place these instructions in the vehicle's glove box after installation is complete.

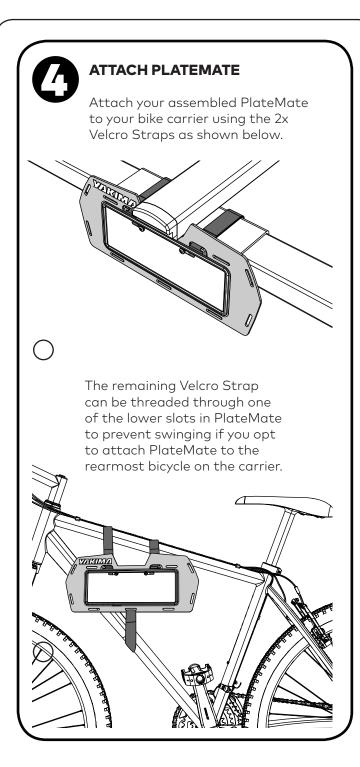






## SECURE NUMBER PLATE Turn PlateMate over carefully ensuring that the screws don't fall out. Spin the Knurled Nuts onto screw threads. Finger tighten nuts until number plate is secure on PlateMate.

6100003124-Rev2





YAKIMA AUSTRALIA PTY. LTD

17 Hinkler Court Brendale, QLD 4500 Australia 1800 143 548

6100003124-Rev2

6100003124-Rev2